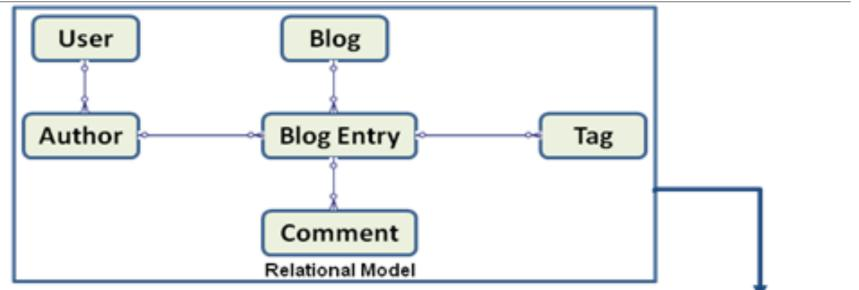
Mongo Data Modelling

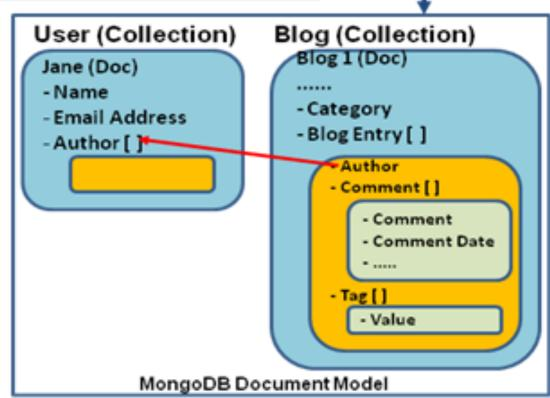
Embed vs References



- A key consideration for the structure of documents is the decision to:
 - Embed objects to encapsulate relationships

OR

 Use object references to encapsulate relationships

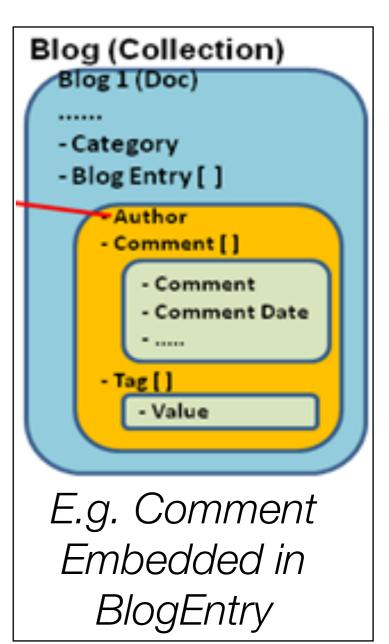


Embedded Data Models

- Embed related data in a single structure or document.
- Generally known as "denormalized" models
- Allow applications to store related pieces of information in the same database record.
- Applications may need to issue fewer queries and updates to complete common operations.

When to use Embedded Models?

- The "contains" relationships between entities (One-to-One Relationship)
- Some one-to-many relationships between entities particularly where the "many" (the child document) always appears in the context of the "one" or parent documents.
- Advantages:
 - Provides better performance for read operations i.e. a request and retrieve related data in a single database operation.
 - Possible to update related data in a single atomic write operation.
- Disadvantage:
 - May lead to situations where documents grow uncontrollably.



Object References -> 'Normalized' Data Model

 Normalized data models describe relationships using references between documents.

```
f
    _id: <0bjectId2>,
    user_id: <0bjectId1>,
    phone: "123-456-7890",
    email: "xyz@example.com"
}

access document

{
    _id: <0bjectId1>,
    username: "123xyz"
}

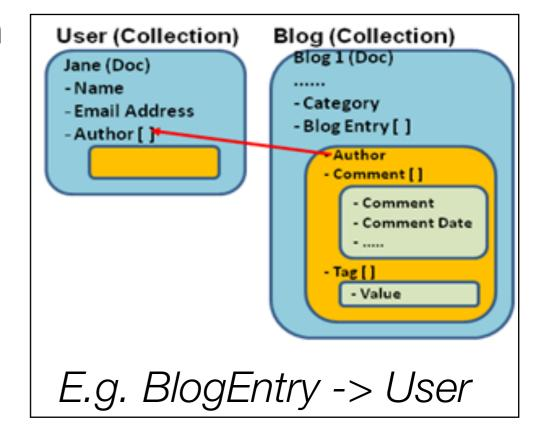
access document

{
    _id: <0bjectId3>,
    user_id: <0bjectId1>,
    level: 5,
        group: "dev"
}
```

contact document

When to use Normalized Data Model?

- When embedding would result in duplication of data but would not provide sufficient read performance advantages to outweigh the implications of the duplication.
- To represent more complex many-to-many relationships.
- To model large hierarchical data sets



References can provide more flexibility than embedding. However, client-side applications must issue follow-up queries to resolve the references -> models may require more round trips to the server.

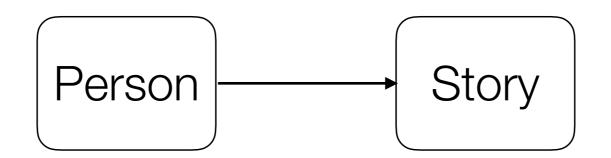
Model: One-to-Many

Stories are written by Persons

```
const mongoose = require('mongoose');
const Schema = mongoose.Schema;

const personSchema = Schema({
   name: String,
   age: Number,
});

const storySchema = Schema({
   creator: { type: mongoose.Schema.Types.ObjectId, ref: 'Person' },
   title: String,
});
```



Creating the objects

```
const Story = mongoose.model('Story', storySchema);
const Person = mongoose.model('Person', personSchema);

var aaron = new Person({ name: 'Aaron', age: 100 });

aaron.save().then(newPerson => {

  const story1 = new Story({
    title: 'Once upon a timex.',
    creator: newPerson._id,
  });

  return story1.save();

}).then(newStory => {

  console.log('Saved!');
});
```

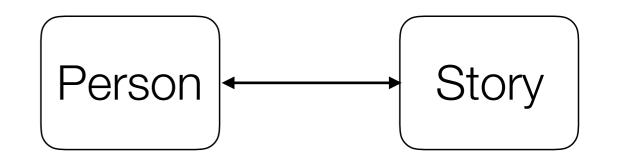
```
{
    "_id" : ObjectId("57ee63b9ded76fc76f903318"),
    "name" : "Aaron",
    "age" : 100,
    "__v" : 0
}

{
    "_id" : ObjectId("57ee63b9ded76fc76f903319"),
    "title" : "Once upon a timex.",
    "creator" : ObjectId("57ee63b9ded76fc76f903318"),
    "__v" : 0
}
```

Created Objects

Chaining promises

Model: One-to-Many, Many-to-One



```
const personSchema = Schema({
   name: String,
   age: Number,
   stories: [{ type: Schema.Types.ObjectId, ref: 'Story' }],
});

const storySchema = Schema({
   creator: { type: mongoose.Schema.Types.ObjectId, ref: 'Person' },
   title: String,
});
```


Example Documents

```
{
    "_id" : ObjectId("57ee64b9f764aac77ea465e0"),
    "name" : "Aaron",
    "age" : 100,
    "stories" : [
        ObjectId("57ee64b9f764aac77ea465e1")
],
    "__v" : 1
}
{
    "_id" : ObjectId("57ee64b9f764aac77ea465e1"),
    "title" : "Once upon a timex.",
    "creator" : ObjectId("57ee64b9f764aac77ea465e0"),
    "__v" : 0
}
```

```
const Story = mongoose.model('Story', storySchema);
const Person = mongoose.model('Person', personSchema);
var aaron = new Person({ name: 'Aaron', age: 100 });
aaron.save().then(newPerson => {
 const story1 = new Story({
    title: 'Once upon a timex.',
    creator: newPerson._id,
  });
  return story1.save();
}).then(newStory => {
 Person.findOne({ name: 'Aaron' }).then(person => {
    person.stories.push(newStory._id);
    return person.save();
 });
});
```

Users & Donations





```
Amount Method donated Donor

100 paypal homer@simpson.com
```

```
const userSchema = mongoose.Schema({
   firstName: String,
   lastName: String,
   email: String,
   password: String,
});
```

```
const donationSchema = mongoose.Schema({
   amount: Number,
   method: String,
   donor: String,
});
```

Reference encapsulated as email of donor

Normalised Users & Donations

```
const userSchema = mongoose.Schema({
  firstName: String,
  lastName: String,
  email: String,
  password: String,
});
const donationSchema = mongoose.Schema({
  amount: Number,
  method: String,
  donor: {
    type: mongoose.Schema.Types.ObjectId,
    ref: 'User',
  },
});
```

Reference encapsulated as Object Reference to donor object

Creating an Object Reference

__V



(8) ObjectId("57a6eab... { 5 fields }

ObjectId("57a6eabe7aed2bfbea3f950c") ObjectId

donor ObjectId("57a4692eb2366806c5eca610") ObjectId

amount 100 Int32

method direct String

Int32

ID of Homer user object

Creating a Normalised Donation

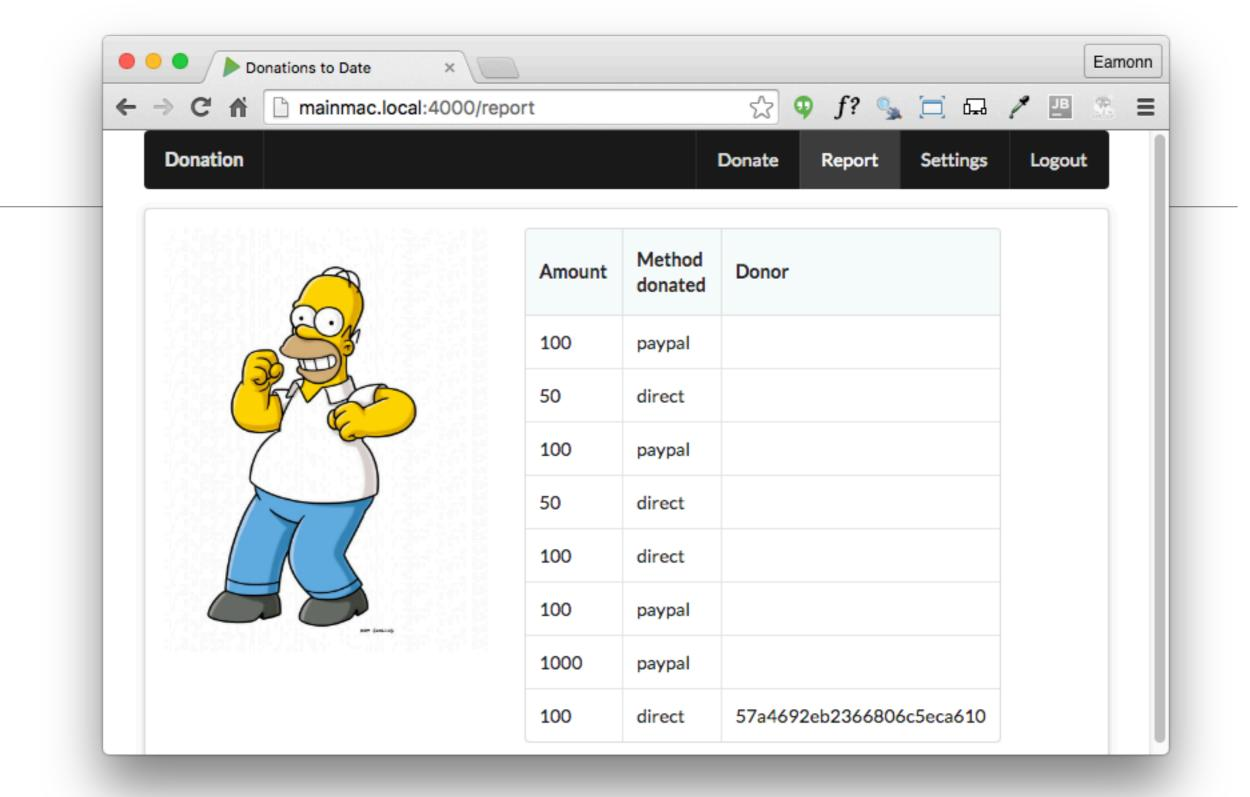
Identify logged in user

Create new donation object

Link to logged in user id

Save the donation object

```
handler: function (request, reply) {
  var userEmail = request.auth.credentials.loggedInUser;
  User.findOne({ email: userEmail }).then(user => {
    let data = request.payload;
    const donation = new Donation(data);
    donation.donor = user._id;
    return donation.save();
  }).then(newDonation => {
    reply.redirect('/report');
  }).catch(err => {
    reply.redirect('/');
  });
},
```



Object IDs rendered in table

Normalised documents & Population

- There are no joins in MongoDB but sometimes we still want references to documents in other collections.
- Population is the process of automatically replacing the specified paths in the document with document(s) from other collection(s).
- We may populate a single document, multiple documents, plain object, multiple plain objects, or all objects returned from a query.

Amount	Method donated	Donor
100	paypal	
50	direct	
100	paypal	
50	direct	
100	direct	
100	paypal	
1000	paypal	
100	direct	57a4692eb2366806c5eca610

 Extend table template to include full name of donor

 Default behaviour is for **find** to return only return ids in place of **donor**

```
handler: function (request, reply) {
  Donation.find({}).then(allDonations => {
    reply.view('report', {
        title: 'Donations to Date',
        donations: allDonations,
    });
  }).catch(err => {
    reply.redirect('/');
  });
},
```

```
{
   "_id" : ObjectId("57ee67fd35821864c10344a5"),
   "donor" : ObjectId("57ed30729b9a6b11bad56dc7"),
   "amount" : 1000,
   "method" : "paypal",
   "__v" : 0
}
```

Mongoose Populate Method

 Populated paths are no longer set to their original _id , their value is replaced with the mongoose document returned from the database by performing a separate query before returning the results.

```
handler: function (request, reply) {
  Donation.find({}).populate('donor').then(allDonations => {
    reply.view('report', {
        title: 'Donations to Date',
        donations: allDonations,
    });
  }).catch(err => {
    reply.redirect('/');
  });
});
```

```
{
   "_id" : ObjectId("57ee67fd35821864c10344a5"),
   "donor" : {
        "_id" : ObjectId("57ed30729b9a6b11bad56dc7"),
        "firstName" : "Homer",
        "lastName" : "Simpson",
        "email" : "homer@simpson.com",
        "password" : "secret",
        "__v" : 0
   }

   "amount" : 1000,
   "method" : "paypal",
   "__v" : 0
}
```

Donation Donate Report Settings Logout



Amount	Method donated	Donor
1000	paypal	Homer Simpson

```
handler: function (request, reply) {
   Donation.find({}).populate('donor').then(allDonations => {
      reply.view('report', {
          title: 'Donations to Date',
          donations: allDonations,
      });
   }).catch(err => {
      reply.redirect('/');
   });
},
```